FOR LEASE | WASHINGTON SQUARE MALL

PADS AT MACY'S



LOCATION AVAILABLE SPACES

Macy's parking lot at Washington Square Mall, Tigard, Oregon

1-2 new contiguous pad sites available for Ground Lease or Build to Suit. Flexible size(s)/configuration(s) – call for details.

RENTAL RATE COMMENTS

Please call for details

- Newly available pads at Washington Square Mall offering prime exposure and easy access at Oregon's #1 mall!
- Available for ground lease or build to suit.
- Washington Square is anchored by Macy's, Nordstrom, Dick's Sporting Goods, Cheesecake Factory and Tesla.

TRAFFIC COUNTS

SW Scholls Ferry – 33,273 ADT (18) | SW Hall – 30,713 ADT (18)

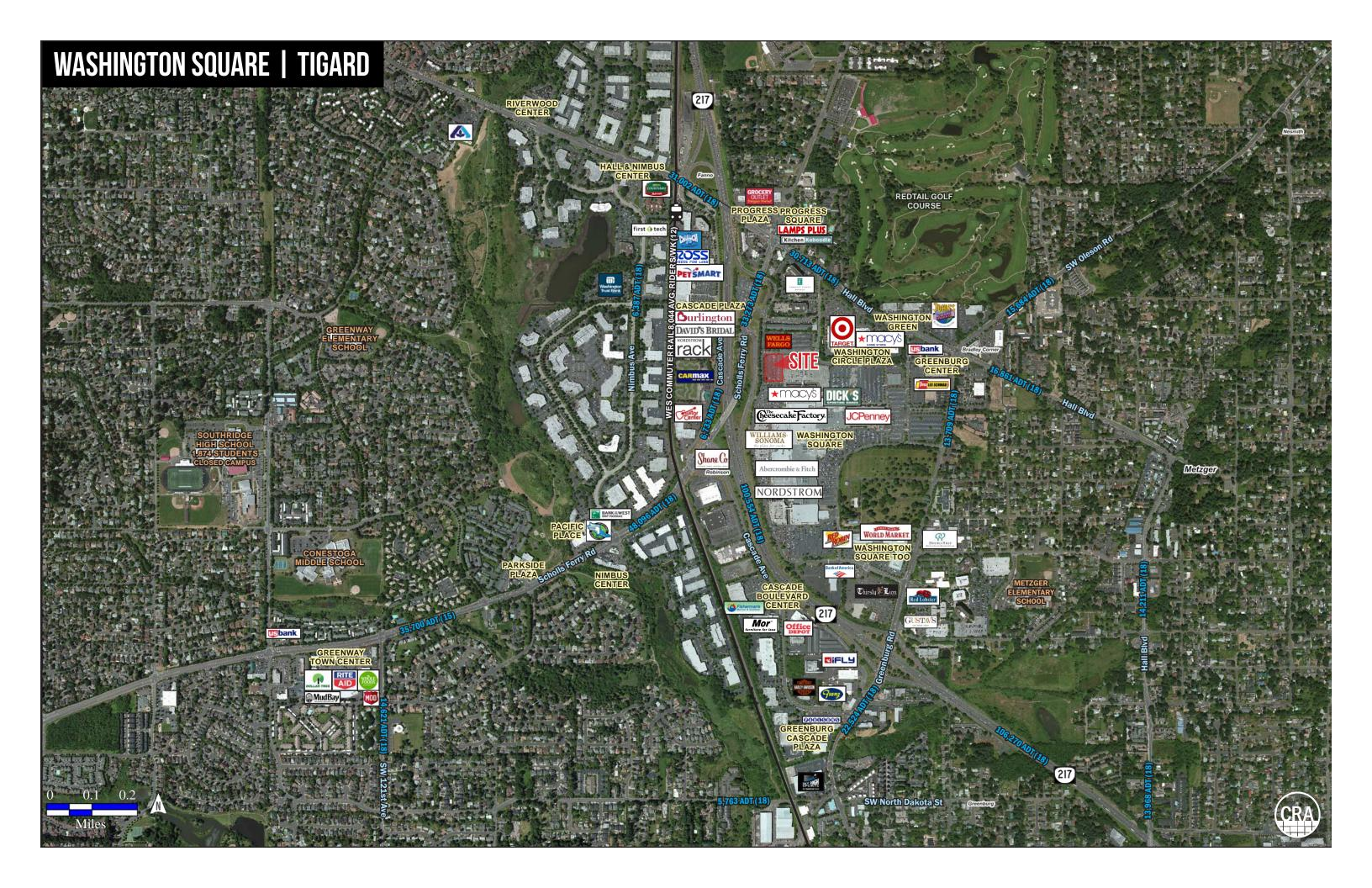
Hwy 217 - 100,554 ADT (18) | SW Greenburg - 28,335 ADT (18)

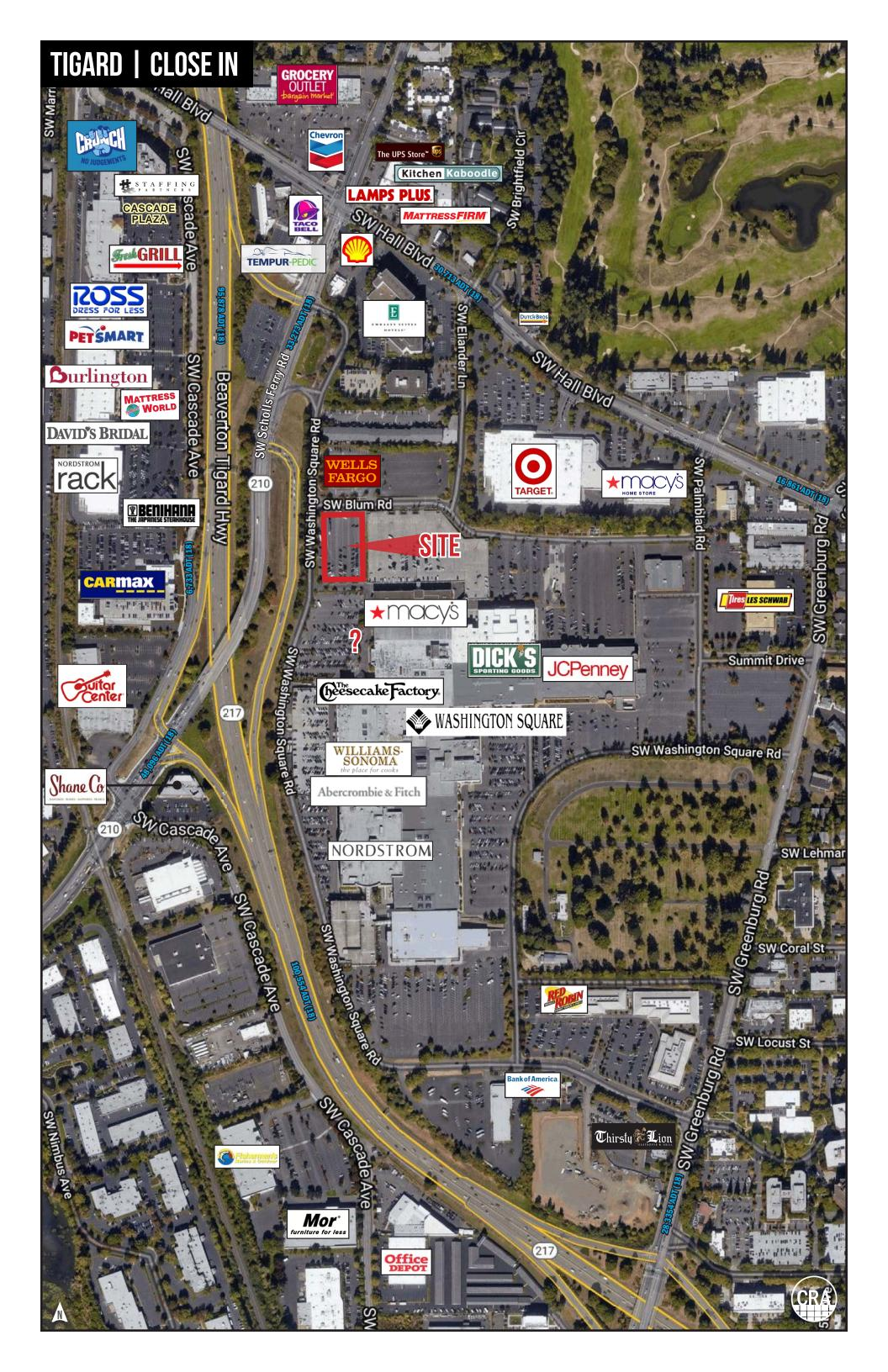
DEMOGRAPHICS

	1 MILE	3 MILE	5 MILE
Estimated Population 2020	10,878	144,973	337,143
Population Forecast 2025	11,463	151,945	352,191
Average HH Income	\$90,034	\$107,137	\$118,554
Employees	16,788	72,493	160,479
Source: Regis – SitesUSA (2020)			

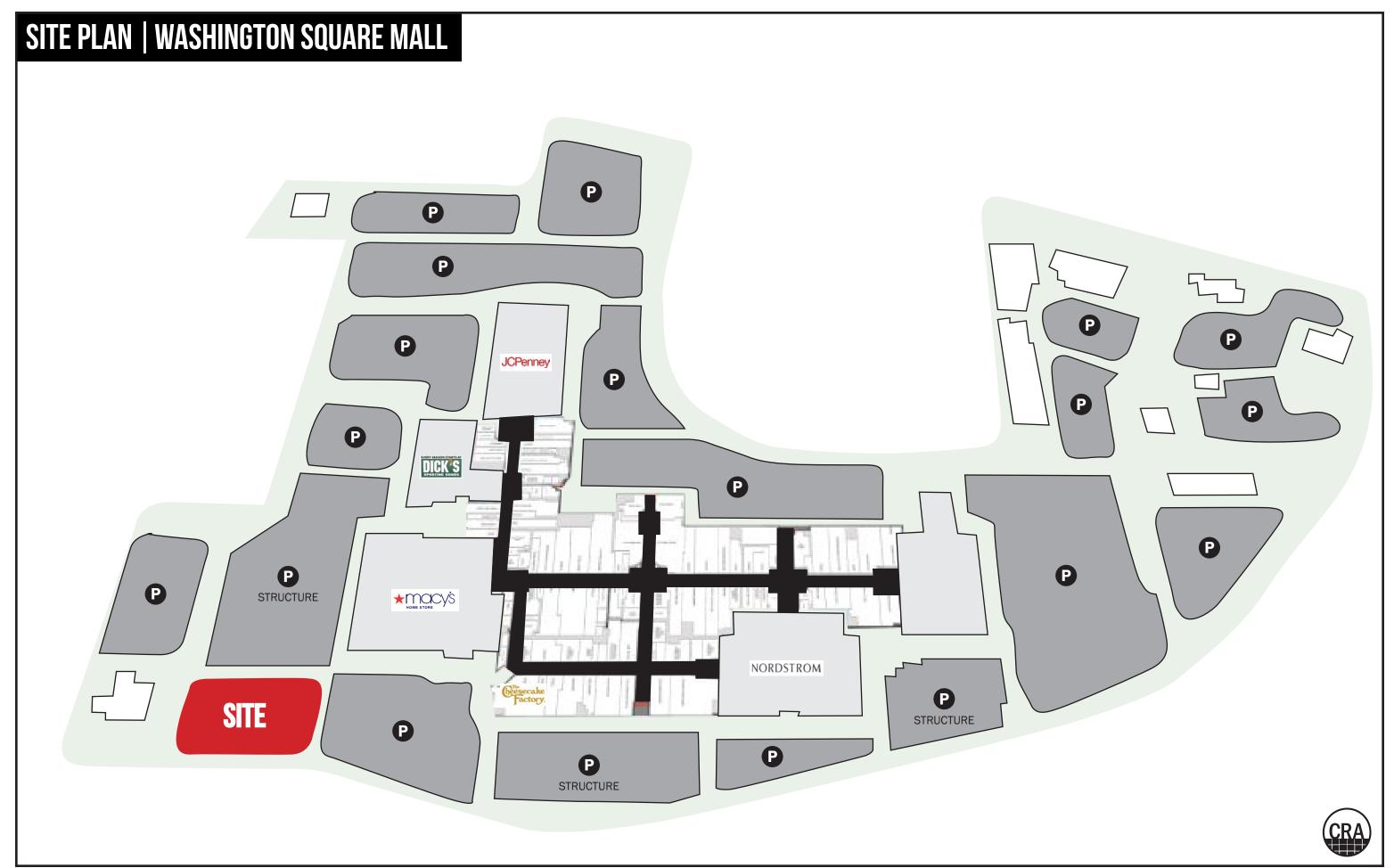


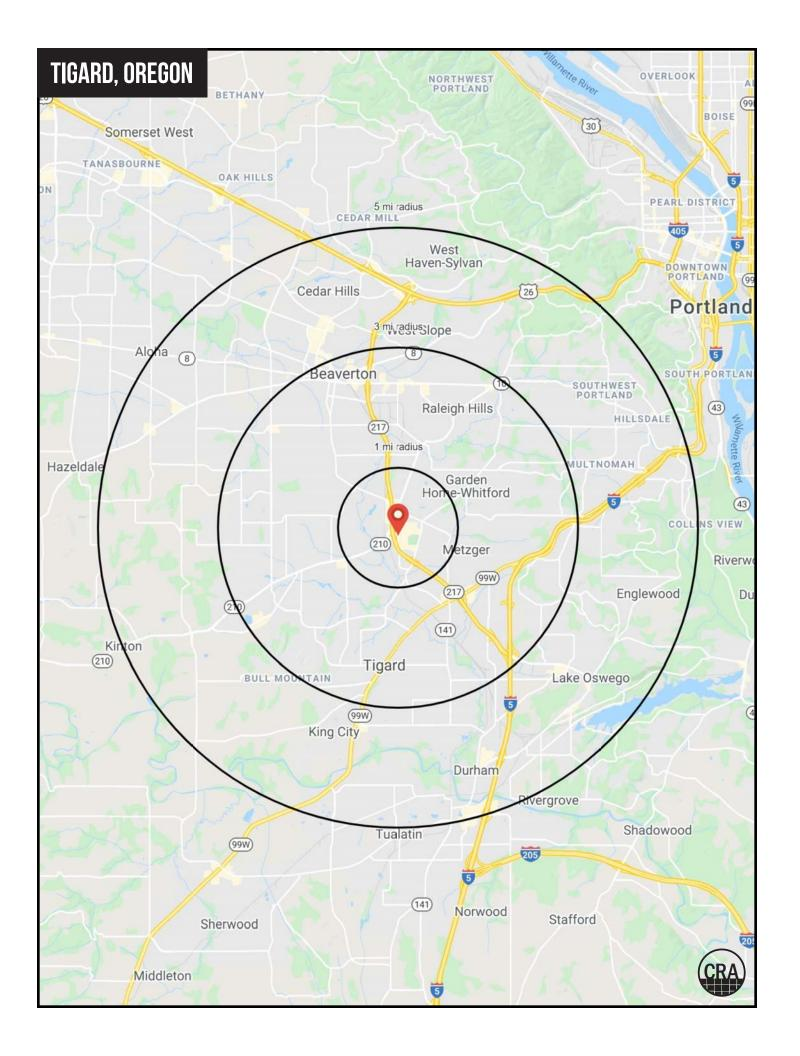
GEORGE MACOUBRAY | george@cra-nw.com NICK STANTON | nick@cra-nw.com MARK BANTA | mark@cra-nw.com 503.274.0211 Commercial Realty Advisors NW, LLC 733 SW Second Avenue, Suite 200 Portland, Oregon 97204 www.cra-nw.com Licensed brokers in Oregon & Washington





SITE PLAN | WASHINGTON SQUARE MALL (INO LEVEL) (BE) (ALL STE **JCPenne** 2 MAR 10 Die Care - POSSON (ALL STO) - 00" E 0.8'S PARKING STRUCTURE **★**macys ACCESS ROAD AT SOUTH PARKING STRUCTURE LEVEL 1 = 163 SPACES BEAVERTON - TIGARD MALL EXPANSION - MAIN LEVEL WEST PARKING STRUTURE - UPPER LEVEL = 239 SPACES TOTAL SURPLUS PARKING STALLS +352





FULL PROFILE

2000-2010 Census, 2020 Estimates with 2025 Projections

Calculated using Weighted Block Centroid from Block Groups



Lat/Lon: 45.4517/-122.7826

				RF1
	nington Square Mall and, OR 97223	1 mi radius	3 mi radius	5 mi radius
	2020 Estimated Population	10,878	144,973	337,143
O	2025 Projected Population	11,463	151,945	352,191
ΑŢ	2010 Census Population	9,928	132,945	304,034
POPULATION	2000 Census Population	9,007	121,314	276,858
Ď	Projected Annual Growth 2020 to 2025	1.1%	1.0%	0.9%
ъ.	Historical Annual Growth 2000 to 2020	1.0%	1.0%	1.1%
	2020 Estimated Households	4,412	60,216	140,284
ноиѕеногрѕ	2025 Projected Households	4,672	63,575	148,090
호	2010 Census Households	4,016	55,062	125,983
SE	2000 Census Households	3,758	49,398	113,805
0	Projected Annual Growth 2020 to 2025	1.2%	1.1%	1.1%
I	Historical Annual Growth 2000 to 2020	0.9%	1.1%	1.2%
	2020 Est. Population Under 10 Years	11.8%	10.7%	10.7%
	2020 Est. Population 10 to 19 Years	11.0%	11.1%	11.0%
	2020 Est. Population 20 to 29 Years	14.5%	13.2%	12.9%
Щ	2020 Est. Population 30 to 44 Years	21.8%	21.8%	21.8%
AGE	2020 Est. Population 45 to 59 Years	19.1%	20.5%	20.6%
	2020 Est. Population 60 to 74 Years	15.2%	15.9%	16.3%
	2020 Est. Population 75 Years or Over	6.5%	6.8%	6.8%
	2020 Est. Median Age	38.1	39.7	40.1
တ	2020 Est. Male Population	49.0%	49.0%	48.9%
TU R	2020 Est. Female Population	51.0%	51.0%	51.1%
ST/	2020 Est. Never Married	33.1%	31.1%	30.5%
AL :	2020 Est. Now Married	45.0%	48.2%	50.0%
સπ, & હ	2020 Est. Separated or Divorced	18.5%	15.8%	14.9%
MARITAL STATUS & GENDER	2020 Est. Widowed	3.4%	4.9%	4.6%
	2020 Est. HH Income \$200,000 or More	7.2%	10.0%	12.6%
	2020 Est. HH Income \$150,000 to \$199,999	8.2%	10.3%	10.6%
	2020 Est. HH Income \$100,000 to \$149,999	18.0%	18.2%	18.8%
	2020 Est. HH Income \$75,000 to \$99,999	12.6%	13.1%	13.4%
	2020 Est. HH Income \$50,000 to \$74,999	17.0%	17.1%	16.0%
INCOME	2020 Est. HH Income \$35,000 to \$49,999	15.7%	11.7%	10.7%
<u> </u>	2020 Est. HH Income \$25,000 to \$34,999	7.1%	6.6%	6.2%
Z	2020 Est. HH Income \$15,000 to \$24,999	8.4%	7.2%	6.2%
	2020 Est. HH Income Under \$15,000	5.9%	5.8%	5.6%
	2020 Est. Average Household Income	\$90,034	\$107,137	\$118,554
	2020 Est. Median Household Income	\$71,193	\$83,449	\$90,528
	2020 Est. Per Capita Income	\$36,754	\$44,595	\$49,415
	2020 Est. Total Businesses	1,914	8,316	16,920
	2020 Est. Total Employees	16,788	72,493	160,479

FULL PROFILE

2000-2010 Census, 2020 Estimates with 2025 Projections

Calculated using Weighted Block Centroid from Block Groups



Lat/Lon: 45.4517/-122.7826

г	_	r	
r	٦	ľ	

This report was produced using data from private and government sources deemed to be reliable. The information herein is provided without representation or warranty.

				RF1
	nington Square Mall and, OR 97223	1 mi radius	3 mi radius	5 mi radius
. 0	2020 Est. White	72.7%	74.3%	76.0%
	2020 Est. Black	4.0%	3.2%	2.9%
RACE	2020 Est. Asian or Pacific Islander	7.1%	9.8%	9.8%
≥	2020 Est. American Indian or Alaska Native	0.6%	0.6%	0.6%
	2020 Est. Other Races	15.5%	12.0%	10.8%
	2020 Est. Hispanic Population	2,102	22,019	44,428
HISPANIC	2020 Est. Hispanic Population	19.3%	15.2%	13.2%
SPA	2025 Proj. Hispanic Population	20.0%	15.7%	13.7%
デ	2010 Hispanic Population	17.6%	13.3%	11.7%
	2020 Est. Adult Population (25 Years or Over)	7,700	104,921	245,087
er)	2020 Est. Elementary (Grade Level 0 to 8)	4.5%	3.3%	2.9%
EDUCATION (Adults 25 or Older)	2020 Est. Some High School (Grade Level 9 to 11)	4.8%	4.3%	3.5%
Ĕ è	2020 Est. High School Graduate	16.8%	14.8%	13.8%
12C	2020 Est. Some College	23.9%	21.5%	20.0%
E	2020 Est. Associate Degree Only	10.5%	8.2%	8.1%
A	2020 Est. Bachelor Degree Only	26.6%	31.1%	31.7%
	2020 Est. Graduate Degree	12.9%	16.8%	20.0%
(5)	2020 Est. Total Housing Units	4,514	61,423	143,322
HOUSING	2020 Est. Owner-Occupied	48.3%	55.2%	58.3%
Since Since	2020 Est. Renter-Occupied	49.4%	42.8%	39.5%
Ĭ	2020 Est. Vacant Housing	2.3%	2.0%	2.1%
%	2020 Homes Built 2010 or later	6.0%	4.6%	5.0%
MES BUILT BY YEAR	2020 Homes Built 2000 to 2009	5.5%	10.3%	10.6%
<u>`</u>	2020 Homes Built 1990 to 1999	13.6%	18.7%	19.7%
15	2020 Homes Built 1980 to 1989	14.1%	17.8%	16.3%
≣	2020 Homes Built 1970 to 1979	37.2%	23.8%	21.7%
	2020 Homes Built 1960 to 1969	11.3%	10.7%	10.2%
🖁	2020 Homes Built 1950 to 1959	6.2%	6.6%	7.3%
오	2020 Homes Built Before 1949	4.0%	5.7%	7.1%
	2020 Home Value \$1,000,000 or More	1.1%	1.0%	1.7%
	2020 Home Value \$500,000 to \$999,999	23.7%	32.0%	38.3%
	2020 Home Value \$400,000 to \$499,999	28.4%	29.0%	27.4%
တ	2020 Home Value \$300,000 to \$399,999	35.6%	30.1%	27.8%
H H	2020 Home Value \$200,000 to \$299,999	11.3%	10.1%	9.0%
MAL	2020 Home Value \$150,000 to \$199,999	2.8%	2.2%	1.9%
Ę	2020 Home Value \$100,000 to \$149,999	1.9%	1.4%	1.1%
HOME VALUES	2020 Home Value \$50,000 to \$99,999	1.1%	0.6%	0.7%
	2020 Home Value \$25,000 to \$49,999	1.1%	0.7%	0.9%
	2020 Home Value Under \$25,000	0.9%	0.9%	0.8%
	2020 Median Home Value	\$405,098	\$438,783	\$465,205
	2020 Median Rent	\$1,142	\$1,197	\$1,223

FULL PROFILE

2000-2010 Census, 2020 Estimates with 2025 Projections

Calculated using Weighted Block Centroid from Block Groups



Lat/Lon: 45.4517/-122.7826

				RF1
Wash	nington Square Mall			
Dorth	and, OR 97223	1 mi radius	3 mi radius	5 mi radius
FOILI			110 701	070 440
l	2020 Est. Labor Population Age 16 Years or Over	8,890	119,704	278,146
5	2020 Est. Civilian Employed	71.4%	67.8%	67.5%
";	2020 Est. Civilian Unemployed	2.2%	2.5%	2.3%
8	2020 Est. in Armed Forces	-	-	-
LABOR FORCE	2020 Est. not in Labor Force	26.4%	29.7%	30.2%
"	2020 Labor Force Males	48.4%	48.5%	48.3%
	2020 Labor Force Females	51.6%	51.5%	51.7%
	2020 Occupation: Population Age 16 Years or Over	6,347	81,170	187,827
	2020 Mgmt, Business, & Financial Operations	20.6%	19.4%	20.5%
-	2020 Professional, Related	21.2%	26.9%	28.6%
OCCUPATION	2020 Service	17.9%	13.7%	13.6%
PΑΤ	2020 Sales, Office	22.3%	23.6%	22.0%
CUE	2020 Farming, Fishing, Forestry	0.8%	0.3%	0.3%
၁၀	2020 Construction, Extraction, Maintenance	6.7%	6.3%	5.4%
	2020 Production, Transport, Material Moving	10.4%	9.7%	9.5%
	2020 White Collar Workers	64.1%	69.9%	71.2%
	2020 Blue Collar Workers	35.9%	30.1%	28.8%
	2020 Drive to Work Alone	69.8%	71.1%	71.1%
TRANSPORTATION TO WORK	2020 Drive to Work in Carpool	6.1%	8.0%	8.2%
ĮΣž	2020 Travel to Work by Public Transportation	9.6%	7.3%	6.8%
88	2020 Drive to Work on Motorcycle	0.6%	0.3%	0.2%
요요	2020 Walk or Bicycle to Work	5.3%	4.6%	4.3%
₹	2020 Other Means	0.2%	0.4%	0.6%
⊨	2020 Work at Home	8.3%	8.3%	8.8%
Ш	2020 Travel to Work in 14 Minutes or Less	26.0%	21.7%	21.2%
TIME	2020 Travel to Work in 15 to 29 Minutes	41.2%	42.5%	43.3%
급	2020 Travel to Work in 30 to 59 Minutes	31.7%	32.9%	33.0%
RAVEL	2020 Travel to Work in 60 Minutes or More	6.3%	5.8%	5.2%
TR	2020 Average Travel Time to Work	22.0	23.2	23.1
	2020 Est. Total Household Expenditure	\$288.97 M	\$4.44 B	\$11.13 B
l	2020 Est. Apparel	\$10.22 M	\$158.03 M	\$397.43 M
🖁	2020 Est. Contributions, Gifts	\$16.45 M	\$260.67 M	\$666.86 M
ਵ	2020 Est. Education, Reading	\$9.26 M	\$149.47 M	\$384.95 M
	2020 Est. Entertainment	\$16.3 M	\$253.71 M	\$639.7 M
🖁	2020 Est. Food, Beverages, Tobacco	\$44.37 M	\$676.03 M	\$1.68 B
CONSUMER EXPENDITURE	2020 Est. Furnishings, Equipment	\$10.13 M	\$157.45 M	\$396.48 M
Ē	2020 Est. Health Care, Insurance	\$26.33 M	\$401.95 M	\$1 B
SUI	2020 Est. Household Operations, Shelter, Utilities	\$93.87 M	\$1.43 B	\$3.58 B
O N	2020 Est. Miscellaneous Expenses	\$5.47 M	\$84.43 M	\$211.88 M
١٥	2020 Est. Personal Care	\$3.88 M	\$59.69 M	\$149.5 M
	2020 Est. Transportation	\$52.69 M	\$807.36 M	\$2.02 B



INITIAL AGENCY DISCLOSURE (OAR 863-015-215(4))

Consumers: This pamphlet describes the legal obligations of Oregon real estate licensees to consumers. Real estate brokers and principal real estate brokers are required to provide this information to you when they first contact you. A licensed real estate broker or principal broker need not provide the pamphlet to a party who has, or may be reasonably assumed to have, received a copy of the pamphlet from another broker. This pamphlet is informational only. Neither the pamphlet nor its delivery to you may be interpreted as evidence of intent to create an agency relationship between you and a broker or a principal broker.

Real Estate Agency Relationships

An "agency" relationship is a voluntary legal relationship in which a licensed real estate broker or principal broker (the "agent") agrees to act on behalf of a buyer or a seller (the "client") in a real estate transaction. Oregon law provides for three types of agency relationships between real estate agents and their clients:

Seller's Agent -- Represents the seller only.

Buyer's Agent -- Represents the buyer only.

Disclosed Limited Agent -- Represents both the buyer and seller, or multiple buyers who want to purchase the same property. This can be done only with the written permission of all clients.

The actual agency relationships between the seller, buyer and their agents in a real estate transaction must be acknowledged at the time an offer to purchase is made. Please read this pamphlet carefully before entering into an agency relationship with a real estate agent.

Definition of "Confidential Information"

Generally, licensees must maintain confidential information about their clients. "Confidential information" is information communicated to a real estate licensee or the licensee's agent by the buyer or seller of one to four residential units regarding the real property transaction, including but not limited to price, terms, financial qualifications or motivation to buy or sell. "Confidential information" does not mean information that:

- The buyer instructs the licensee or the licensee's agent to disclose about the buyer to the seller, or the seller instructs the licensee or the licensee's agent to disclose about the seller to the buyer; and
- The licensee or the licensee's agent knows or should know failure to disclose would constitute fraudulent representation.

Duties and Responsibilities of a Seller's Agent

Under a written listing agreement to sell property, an agent represents only the seller unless the seller agrees in writing to allow the agent to also represent the buyer.

An agent who represents only the seller owes the following affirmative duties to the seller, the other parties and the other parties' agents involved in a real estate transaction:

- To deal honestly and in good faith;
- To present all written offers, notices and other communications to and from the parties in a timely manner without regard to whether the property is subject to a contract for sale or the buyer is already a party to a contract to purchase; and
- To disclose material facts known by the agent and not apparent or readily ascertainable to a party.

A seller's agent owes the seller the following affirmative duties:

- To exercise reasonable care and diligence;
- To account in a timely manner for money and property received from or on behalf of the seller;
- To be loyal to the seller by not taking action that is adverse or detrimental to the seller's interest in a transaction;
- To disclose in a timely manner to the seller any conflict of interest, existing or contemplated;
- To advise the seller to seek expert advice on matters related to the transaction that are beyond the agent's expertise;
- To maintain confidential information from or about the seller except under subpoena or court order, even after termination of the agency relationship; and
- Unless agreed otherwise in writing, to make a continuous, good faith
 effort to find a buyer for the property, except that a seller's agent is not
 required to seek additional offers to purchase the property while the
 property is subject to a contract for sale.

None of these affirmative duties of an agent may be waived, except (7). The affirmative duty listed in (7) can only be waived by written agreement between seller and agent.

Under Oregon law, a seller's agent may show properties owned by another seller to a prospective buyer and may list competing properties for sale without breaching any affirmative duty to the seller.

Unless agreed to in writing, an agent has no duty to investigate matters that are outside the scope of the agent's expertise, including but not limited to investigation of the condition of property, the legal status of the title or the seller's past conformance with law.

Duties and Responsibilities of a Buyer's Agent

An agent, other than the seller's agent, may agree to act as the buyer's agent only. The buyer's agent is not representing the seller, even if the buyer's agent is receiving compensation for services rendered, either in full or in part, from the seller or through the seller's agent.

An agent who represents only the buyer owes the following affirmative duties to the buyer, the other parties and the other parties' agents involved in a real estate transaction:

- To deal honestly and in good faith;
- To present all written offers, notices and other communications to and from the parties in a timely manner without regard to whether the property is subject to a contract for sale or the buyer is already a party to a contract to purchase; and
- To disclose material facts known by the agent and not apparent or readily ascertainable to a party.

A buyer's agent owes the buyer the following affirmative duties:

- To exercise reasonable care and diligence;
- To account in a timely manner for money and property received from or on behalf of the buyer;
- To be loyal to the buyer by not taking action that is adverse or detrimental to the buyer's interest in a transaction;
- To disclose in a timely manner to the buyer any conflict of interest, existing or contemplated;
- To advise the buyer to seek expert advice on matters related to the transaction that are beyond the agent's expertise;
- To maintain confidential information from or about the buyer except under subpoena or court order, even after termination of the agency relationship; and
- Unless agreed otherwise in writing, to make a continuous, good faith effort to find property for the buyer, except that a buyer's agent is not required to seek additional properties for the buyer while the buyer is subject to a contract for purchase.

None of these affirmative duties of an agent may be waived, except (7). The affirmative duty listed in (7) can only be waived by written agreement between buyer and agent.

Under Oregon law, a buyer's agent may show properties in which the buyer is interested to other prospective buyers without breaching an affirmative duty to the buyer.

Unless agreed to in writing, an agent has no duty to investigate matters that are outside the scope of the agent's expertise, including but not limited to investigation of the condition of property, the legal status of the title or the seller's past conformance with law.

Duties and Responsibilities of an Agent Who Represents More than One Client in a Transaction

One agent may represent both the seller and the buyer in the same transaction, or multiple buyers who want to purchase the same property, only under a written "Disclosed Limited Agency Agreement" signed by the seller and buyer(s).

Disclosed Limited Agents have the following duties to their clients:

- To the seller, the duties listed above for a seller's agent;
- b. To the buyer, the duties listed above for a buyer's agent; and
- To both buyer and seller, except with express written permission of the respective person, the duty not to disclose to the other person:
 - That the seller will accept a price lower or terms less favorable than the listing price or terms;
 - That the buyer will pay a price greater or terms more favorable than the offering price or terms; or
 - iii. Confidential information as defined above.

Unless agreed to in writing, an agent has no duty to investigate matters that are outside the scope of the agent's expertise.

When different agents associated with the same principal broker (a real estate licensee who supervises other agents) establish agency relationships with different parties to the same transaction, only the principal broker will act as a Disclosed Limited Agent for both the buyer and seller. The other agents continue to represent only the party with whom the agents have already established an agency relationship unless all parties agree otherwise in writing. The principal real estate broker and the real estate licensees representing either seller or buyer shall owe the following duties to the seller and buyer:

- 1. To disclose a conflict of interest in writing to all parties;
- 2. To take no action that is adverse or detrimental to either party's interest in the transaction; and
- To obey the lawful instructions of both parties.

No matter whom they represent, an agent must disclose information the agent knows or should know that failure to disclose would constitute fraudulent misrepresentation.

You are encouraged to discuss the above information with the licensee delivering this pamphlet to you. If you intend for that licensee, or any other Oregon real estate licensee, to represent you as a Seller's Agent, Buyer's Agent, or Disclosed Limited Agent, you should have a specific discussion with the agent about the nature and scope of the agency relationship. Whether you are a buyer or seller, you cannot make a licensee your agent without the licensee's knowledge and consent, and an agent cannot make you a client without your knowledge and consent.